FMD SERIES Residential Lighting

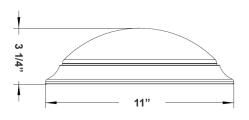
FMD-11-MCT5-ORB



The LED Flush Mount Surface Fixture is a low profile downlight intended for ceiling or wall mount applications. Driver on Board (DOB) technology, with no driver or transformer needed. These flush mount ceiling lights mount directly to a 4" deep dish junction box ideal for Residential and commercial applications.



Customer Name:	
Project Name:	
Note:	Type:



11" (W) x 3 1/4" (H)

Features

- Oil-Rubbed Bronze
- Optics: White Translucent Acrylic Lens
- 5-Year Warranty

- 50,000 Hours Rated Life
- MCT: Multi Color Temperature (Selectable with Switch Inside Fixture)

Technical Specifications

Electrical:

Voltage: 120 VAC 60Hz

Wattage: 20WPower Factor: >0.9Efficacy: 75 LPW

Mechanical:

- Optics: White Translucent Acrylic Lens
- Oil-Rubbed Bronze
- Operating Temp: -4°F to +104°F
- IP20, Indoor Use Only

Lighting:

- Dimmable Down to 10% Using a Standard TRIAC LED Dimmer
- Total Lumens: 1500LM
- Color Temperatures: 2700K/3000K/3500K/4000K/5000K
- Multi-CCT (selectable with switch is on the LED Board Under the Lens)
- Color Rendering Index: CRI ≥ 80

Applications:

 The LED Flush Mount Surface Fixture is a low profile down light intended for ceiling or wall mount applications. Driver on Board (DOB) technology, with no driver or transformer needed. These flush mount ceiling lights mount directly to a 4" deep dish junction box ideal for Residential and commercial applications

Other Models:

24W | 1800LM | FMD-13-MCT5-ORB



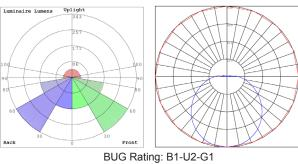


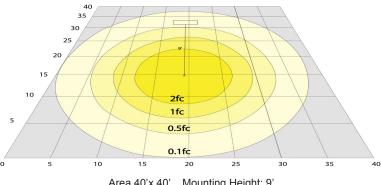






Photometrics: FMD-11-MCT5-ORB





Area 40'x 40' Mounting Height: 9'

Other Views:





Front View



Back View

Side View

Performance Table: FMD-11-MCT5-ORB

MODEL NO.	Wattage	Voltage	Lumens	Color Temp.	BUG Rating	LPW
FMD-11-MCT5-ORB	20W	120V	1500LM	2700K 3000K 3500K 4000K 5000K	B1-U2-G1	75

Sample Ordering

Model Size Color Temp. Housing

FMD -11 MCT5 = **ORB**

Factory-Installed Options:

Blank = No Option For Accessories OPT-SEN-2US= ULTRASONIC BI-LEVEL DIMMING WEC-3RC= OPTIONAL REMOTE CONTROL

SENSOR AND EMERGENCY BATTERY BACKUP OPTIONS:







OPT-SEN-2US

Example:

1. FMD-11-MCT5-ORB

2. FMD-11-MCT5-ORB **OPT-SEN-2US**

(FOR FMD 20W MCT5 FIXTURE 120V)

(FOR FMD 20W MCT5 FIXTURE 120V) (ULTRASONIC BI-LEVEL DIMMING)





