

CATALOG NUMBER: E-SCA00W430 FOR ONE 430 WATT, S145 HIGH PRESSURE SODIUM LAMP

Line Voltage 120/208/240/277V

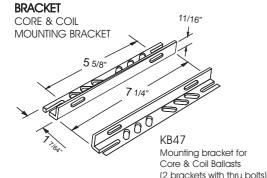
Regulation

Line Volts +/-10% Lamp Watts WITHIN TRAPEZOID Frequency 60 Hz Circuit Type **CWA** Power Factor (min) 90% H(180°) **Insulation Class** Min. Ambient Starting Temp. -40° F or -40° C

Line Voltage (Volts)	120	208	240	277
Line Current (Amps)				
Operating	4.0	2.3	2.0	1.73
Open Circuit	2.1	1.16	1.05	0.90
Starting	3.40	1.94	1.71	1.47
Input Watts (W)	470	470	470	470
Open Circuit Voltage (V)	190	190	190	190
Drop Out Voltage (V)	85	145	170	195
UL(1029) Bench Top Rise	В	В	В	В
Recommended Fuse (Amps)	10	8	5	5

HIGH POTENTIAL TEST (VOLTS)			
1Minute	2000		
2 Seconds	2500		
Open Circuit Voltage Test(volts)	170-210		

Short-Circuit Current Test (Amps) Secondary Current	5.7 - 6.5				
		3.1 -	1.80 -	1.54 -	1.34 -
Input Current (Amps)		3.4	1.96	1.70	1.48





C-01

MOUNTING CLIP for round case (Furnished as standard with B suffix ballast)



1-01

MOUNTING CLIP for oval case (Furnished as standard with B suffix ballast)

ORDERING INFORMATION

*** Add proper suffix to catalog number when ordering as indicated bellow:

No suffix = Core and Coil Only

B= Core and Coil, and Bracket

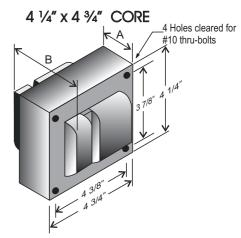
C=Core and Coil, and Capacitor

BC=Core and Coil, Capacitor and Bracket

Data is based upon tests performed by Industrias Sola Basic in $\boldsymbol{\alpha}$ controlled environment and representative of relative performance. Actual Performance can vary depending on operating conditions. Specifications are subject to change without notice.



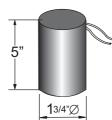




CORE AND COIL

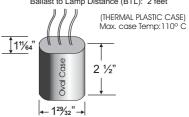
Dimension A (inches)	2.30
Dimension B (inches)	4.00
Weight (Lbs)	14.6
Lead Lengths (inches)	12

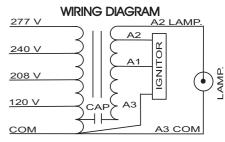
CAPACITOR



RATING $52 \text{ Mfd} \pm 3\%$ 240 VAC MIN Dry Film Capacitor Thermal Plastic Case Max. Case Temp 100° C NO PCB'S

IGNITOR 37-63-AS-6,9-N6 Ballast to Lamp Distance (BTL): 2 feet





120/208/240/277 VOLT CONNECTION