



# **LED G25**

# 3.8G25/PER/950/CL/G/E26/DIM 1FBT20

Philips G25 LED Lamps offer energy saving ambience with an elegant effect. Their unique design provides light in all directions, giving lighting designers a long life alternative to standard incandescent sources.

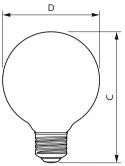
## Product data

General Information			
Base	E26 [ Single Contact Medium Screw]		
EU RoHS compliant	Yes		
Nominal Lifetime (Nom)	15000 h		
Switching Cycle	20000X		
Technical Type	3.8-40W		
Light Technical			
Color Code	950 [ CCT of 5000K]		
Initial lumen (Nom)	350 lm		
Color Designation	Daylight		
Correlated Color Temperature (Nom)	5000 K		
Luminous Efficacy (rated) (Nom)	92.00 lm/W		
Color Consistency	<4		
Color Rendering Index (Nom)	90		
LLMF At End Of Nominal Lifetime (Nom)	0.7 %		
Operating and Electrical			
Input Frequency	60 Hz		
Power (Rated) (Nom)	3.8 W		
Lamp Current (Nom)	44 mA		
Wattage Equivalent	40 W		
Starting Time (Nom)	0.5 s		

Warm Up Time to 60% Light (Nom)	0.5 s	
Power Factor (Nom)	0.7	
Voltage (Nom)	120 V	
Temperature		
T-Case Maximum (Nom)	50 °C	
Controls and Dimming		
Dimmable	Yes	
Mechanical and Housing		
Bulb Finish	Clear	
Product Data		
XUCDM.COPY.Product.Title	3.8G25/PER/950/CL/G/E26/DIM 1FBT20	
EAN/UPC - Product	046677549183	
Order code	549188	
Numerator - Quantity Per Pack	1	
Numerator - Packs per outer box	10	
Material Nr. (12NC)	929002206704	
Net Weight (Piece)	0.040 kg	

Datasheet, 2020, January 24 data subject to change


## Dimensional drawing



Candle G25 120V3.8-40W350lm5000KE26DCL

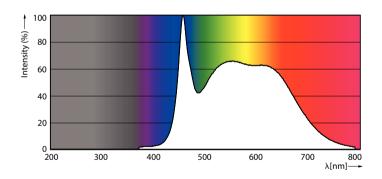
Product	D	С
3.8G25/PER/950/CL/G/E26/DIM 1FBT20	80 mm	111 mm

# Photometric data

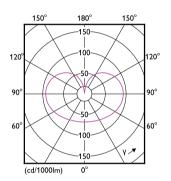


Calculus Photometrics 4.5 Philips Lighting 6.V. Page: UT

# LEDbulb 40W E26 G25 950 CL



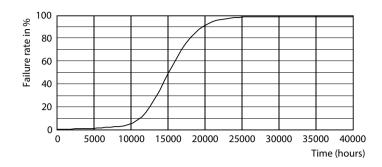
LEDbulb 40,60W E26 950

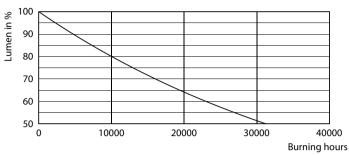


LEDbulb 40,60W E26 950 CL,FR

## **LED G25**

#### Lifetime





LEDbulb\_15K LED

LEDbulb\_15K LMP

